MIC-75G30

Dual GPU Expansion Module for Video AI Edge Computing with MIC-7 Series



Features

- Offering powerful GPU solution with dual NVIDIA 250W, 2.75-slot width/331mm length GPU cards for new AI application
- Triple 24VDC power inputs, provide independent power for GPU cards and MIC-7 system
- Intelligent power status indicating LED for system and GPU card independently
- Ruggedized design to sustain dual GPU cards with 1 Grms Op. vibration validation
- Dual front removable 2.5" storage bay for easy swap
- Support up to 40C operating temperature
- IP30 rating with fan filter, suitable for outdoor or industrial environment
- Compact size design

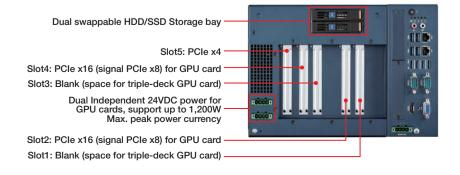
Introduction

MIC-75G30 supports up to dual NVIDIA high performance 250W fan-based cards. Robust power design ensures MIC-7 systems and GPU card's reliability under high power consumption application. Suitable for Video AI Edge computing, 3D image processing and vision application.

Specification

Expansion slot	Slot 1: Blank Slot 2: PCle x16 (signal PCle x8) for GPU card Slot 3: Blank Slot 4: PCle x16 (signal PCle x8) for GPU card Slot 5: PCle x4	
SATA Connector	1 x SATA Signal, 1 x SATA Power	
Storage	2 x 2.5" swappable HDD/SSD storage bay	
Power	Input: Triple 24 V _{DC} (one on MIC-7000 system, two on MIC-75G30 for dual 250W GPU cards) Power consumption: Typical: 755W (Tested with dual 250W GPU card with MIC-770Q, 65W CPU and 4-port PoE cards) Power solution supports up to maximum 1,200W (Tested with dual 250W GPU card's peak power consumption) 4 x 6-pin Conn. for GPU card (12V _{DC} , 17A for each Conn.) 1 x 4-pin Conn. for add-on card (12V _{DC} , 5A)	
GPU Card Dimension	Thickness: 62.96 mm (3-slot), Length: 314.5 mm, Height: 110.9 mm Support up to triple-fan GPU cards	
LED	Indicator LED for power status	
Enviroment	Operating Temp.: 0~40 °C (35W CPU w/ industrial SSD), with 0.7m/sec air flow) Vibration: With SSD: 1 Grms @ 5~500 Hz, randon, 1 hr/axis Shock: With SSD: 10G, IEC-68-2-27, half-sine wave, 11 ms duration	
Mechanical	MIC-75G30 N W 5 kg G W 7 kg	
Fan	1x 12025 cooling fan embedded (2200 RPM, 82 CFM, Max. 36.5 dB)	

Front View

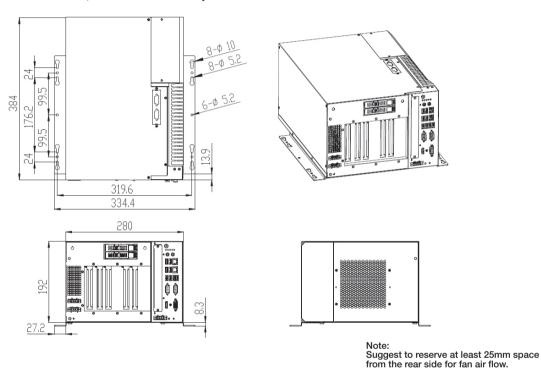


Mounting Type and Dimensions

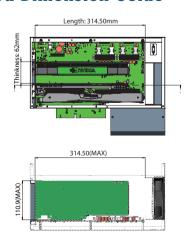
Example: MIC-770 + MIC-75G30

W x H x D: 280 x 192 x 384 mm mm

Note: By using MIC-7500 and MIC-7900, width will be decreased by 4mm.



GPU Card Dimension Guide



Ordering Information

Part Number	Description
MIC-75G30-00B1*	Dual GPU expansion i-Module with 2x PCle x16 slots (signal PCle x8), 1x PCle x4, dual 2.5" swappable storage bay

^{*} MIC-7 series H SKU does not support MIC-75G30. Please refer to i-Module datasheet for compatibility matrix.

Packing List

Part Number	Description	Quantity		
1652003234	4-pin phoenix connector	2		
1700017838	SATA cable (30cm)	1		
1700020978-01	SATA cable (40cm)	1		
1700024985-01	HDD BP power cable	1		
1700023022-01	GPU power cable (6 to 6/8 Pin)	4		
1960094390N000	GPU bracket	2		
1930005673-11	Screw for GPU bracket	10		
1990000505T000	Shock proof rubber	5		
1960005359T00A	Mounting bracket (L)	1		
1960094392N013	Mounting bracket (R)	1		
1930007259-01	Screw for mounting bracket	6		
20415G3001	MIC-75G30 Start-up manual	1		


Optional Accessories

•					
	Part Number	Description			
	XMIC-HRPG-1000-24*	100-240V, 1008W, 24V PSU			
	1700031413-01	PSU DC-DC power cable, 1M			
	1700029720-01	PSU power cord (USA), AC Conn., 3-pin, 10A, 125V, UL/CSA, 1.83M			
	1700030520-01	PSU power cord (CN), AC Conn., 3-pin, 10A, 250V, CCC, 1.5M			
	1700031408-01	M cable conn 3P/G-TEM*3 80CM (EU)			
	1700022074-11	4-pin 12V _{DC} power cable (40cm, for PoE card)			

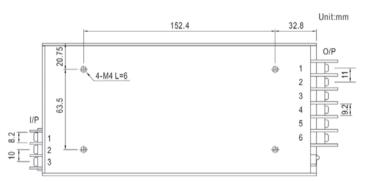
* Recommend to use for powering MIC-75G30 + MIC-7000.

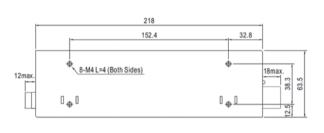
Last updated: 1-Jun-2023

Power Supply Cabling Guide



PSU pin-out and dimension (unit: mm)





AC Input Terminal Pin No. Assignment

Pin No.	Assignment
1	AC/L
2	AC/N
3	FG ±

DC Output Terminal Pin No. Assignment

Pin No.	Assignment
1~3	+V
4~6	-V

PSU power cord & Pin Definition (connect from AC to DC)

