V1.8a Oct, 2019

RGPS-R9244GP+ Series

Industrial Layer-3 28-port managed Gigabit PoE Ethernet switch with 24x10/100/1000Base-T(X) P.S.E. and 4x1G/10GBase-X, SFP+ socket

Features

- > Support Layer 3 static routing, RIP and VRRP function
- > Support O-Ring (recovery time < 30ms) and MSTP(RSTP/STP compatible) for Ethernet Redundancy
- > **O-Chain** allow multiple redundant network rings
- Support standard IEC 62439-2 MRP*NOTE (Media Redundancy Protocol) function
- > 24 port P.S.E. fully compliant with IEEE802.3at standard, provide up to 30 Watts per port
- > Support PoE on/off scheduled configuration
- Support PoE alive check and auto reboot fuction
- Support IPv6 new internet protocol version
- Support Modbus TCP protocol
- Support IEEE 802.3az Energy-Efficient Ethernet technology
- Provided HTTPS/SSH protocol to enhance network security
- Support SMTP client and SNTP server protocol
- Support application-based QoS management
- Support Device Binding security function
- Support DOS/DDOS auto prevention
- IGMP v2/v3 (IGMP snooping support) for filtering multicast traffic
- Support SNMP v1/v2c/v3 & RMON & 802.1Q VLAN Network Management
- Support ACL and 802.1x User Authentication for security
- Support 10K Bytes Jumbo Frame
- SFP socket support DDM function
- > Multiple notification for warning of unexpected event
- Support DBU-01 backup unit device to quickly backup/restore configuration
- > Web-based ,Telnet, Console (CLI), and Windows utility (Open-Vision) configuration
- Support LLDP Protocol
- 19 inches rack mountable design



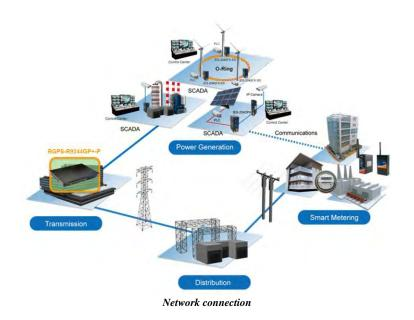
*NOTE: This function is available by request only

Introduction

RGPS-R9244GP+ series is Layer 3 Gigabit managed redundant ring PoE Ethernet switch with 24x10/100/1000Base-T(X) IEEE802.3at P.S.E. ports and 4x1G/10GBase-X SFP+ ports. The switch support Ethernet Redundancy protocol, **O-Ring** (recovery time < 30ms) and MSTP (RSTP/STP compatible) can protect your mission-critical applications from network interruptions or temporary malfunctions with its fast recovery technology. RGPS-R9244GP+ series also support Power over Ethernet, a system to transmit electrical power up to **30 watts**, along with data, to remote devices over standard twisted-pair cable in an Ethernet network. Each RGPS-R9244GP+ series switch has 24x10/100/1000Base-T(X) P.S.E. (Power Sourcing Equipment) ports. P.S.E. is a device (switch or hub for instance) that will provide power in a PoE connection. And RGPS-R9244GP+ series support wide operating temperature from -20°C to 60°C. Besides the Web-based interface, Telnet and console (CLI) configuration, RGPS-R9244GP+ series can also be managed centralized and convenient by Open-Vision. Therefore, the switch is one of the most reliable choice for highly-managed and Fiber PoE Ethernet application.

- <u>O-Ring</u>: O-Ring is ORing's proprietary redundant ring technology, with recovery time of less 30 milliseconds and up to 250 nodes. The O-Ring redundant ring technology can protect mission-critical application from network interruptions or temporary malfunction with its fast recover technology.
- O-Chain : O-Chain is the revolutionary network redundancy technology that provides the add-on network redundancy topology for any backbone network, O-Chain allows multiple redundant network rings of different redundancy protocols to join and function together as a larger and more robust compound network topology. O-Chain providing ease-of-use while maximizing fault-recovery swiftness, flexibility, compatibility, and cost-effectiveness in one set of network redundancy topology.
- <u>MRP*NOTE</u>: Media Redundancy Protocol (MRP*NOTE) is a data network protocol standardized by the IEC 62439-2. It allows rings of Ethernet switches to overcome any single failure with recovery time much faster than achievable with Spanning Tree Protocol.
- <u>Application-Based QoS</u>: The switch also support application-based QoS. Application-based QoS can set highest priority for data stream according to TCP/UDP port number.
- <u>Device Binding Function :</u> ORing special Device Binding function can only permit allowed IP address with MAC address to access the network. Hacker cannot access the IP surveillance network without permission. It can avoid hacker from stealing video privacy data and attacking IP camera, NVR and controllers.
- <u>Advanced DOS/DDOS Auto Prevention :</u> The switch also provided advanced DOS/DDOS auto prevention. If there is any IP flow become big in short time, the switch will lock the source IP address for certain time to prevent the attack. It's hardware-based prevention so it can prevent DOS/DDOS attack immediately and completely.
- Modbus TCP : This is a Modbus variant used for communications over TCP/IP networks.
- **IEEE 802.3az Energy-Efficient Ethernet :** This is a set of enhancements to the twisted-pair and backplane Ethernet family of networking standards that will allow for less power consumption during periods of low data activity. The intention was to reduce power consumption by 50% or more.

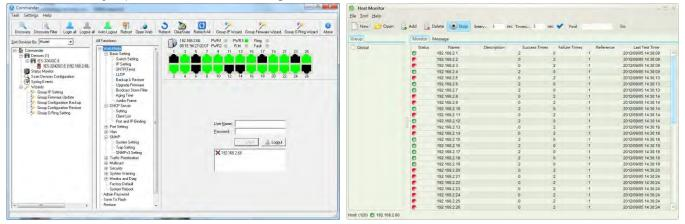
*NOTE: This function is available by request only



Open-Vision

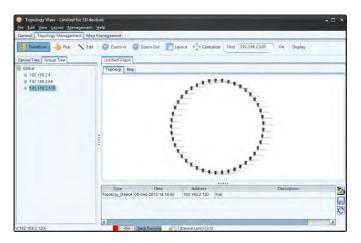
ORing switches are intelligent switches. Different from other traditional redundant switches, ORing provides a set of

Windows utility (Open-Vision) for user to manage and monitor all of industrial Ethernet switches on the industrial network.



Commander

Host Monitor



Topology View

PoE Pin Definition

•


10/100Base-T(X) P.S.E. RJ-45 port

RJ-45 Pin Definition		
Pin No.	Description	
#1	TD+ with PoE Power input +	
#2	TD- with PoE Power input +	
#3	RD+ with PoE Power input -	
#6	RD- with PoE Power input -	

• 1000Base-T P.S.E. RJ-45 port

RJ-45 Pin Definition			
Pin No.	No. Description		
#1	BI_DA+ with PoE Power input +		
#2	BI_DA- with PoE Power input +		
#3	BI_DB+ with PoE Power input -		
#4	BI_DC+		
#5	BI_DC-		
#6	BI_DB- with PoE Power input -		
#7	BI_DD+		
#8	BI_DD-		

Dimension





Specifications

ORing Switch Model	RGPS-R9244GP+-P	RGPS-R9244GP+-LP
Physical Ports		
10/100/1000Base-T(X) with P.S.E.		
Ports in RJ45 Auto MDI/MDIX	24	
1G/10GBase-X with SFP+ port	4	
Technology		
recimology	IEEE 802.3 for 10Base-T	
	IEEE 802.3u for 100Base-TX and 100Base-FX	
	IEEE 802.3ab for 1000Base-T	
	IEEE 802.z for 1000Base-X	
	IEEE 802.3ae for 10Gigabit Ethernet	
	IEEE 802.3x for Flow control	
Ethernet Standards	IEEE 802.3ad for LACP (Link Aggregation Control Protoco)
	IEEE 802.1p for COS (Class of Service)	
	IEEE 802.1Q for VLAN Tagging IEEE 802.1w for RSTP (Rapid Spanning Tree Protocol)	
	IEEE 802.1s for MSTP (Multiple Spanning Tree Protocol)	
	IEEE 802.1x for Authentication	
	IEEE 802.1AB for LLDP (Link Layer Discovery Protocol)	
	IEEE 802.3at PoE specification (up to 30 Watts per port	for P.S.E.)
MAC Table	32k	
Packet Buffer	32Mbits	
Flash Memory	128Mbits	
DRAM Size	1Gbits	
Jumbo frame	Up to 10K Bytes	
Priority Queues	8	
Processing	Store-and-Forward	
	Switching latency: 7 us	
	Switching bandwidth: 128Gbps Max. Number of Available VLANs: 4095	
Switch Properties	VLAN ID Range : VID 1 to 4094	
	IGMP multicast groups: 128 for each VLAN	
	Port rate limiting: User Define	
	Device Binding security feature	
	Enable/disable ports, MAC based port security	
	Port based network access control (802.1x)	
	MAC-based authentication (802.1x)	
Security Features	VLAN (802.1Q) to segregate and secure network traffic	
	SNMPv3 encrypted authentication and access security	
	Https / SSH enhance network security Web and CLI authentication and authorization	
	IP source guard	
	IEEE 802.1D Bridge, auto MAC address learning/aging a	nd MAC address (static)
	Multiple Registration Protocol (MRP)	
	MSTP (RSTP/STP compatible)	
	Redundant Ring (O-Ring) with recovery time less than 3	Oms
	TOS/Diffserv supported	
	Quality of Service (802.1p) for real-time traffic	
	VLAN (802.1Q) with VLAN tagging	
Software Features	IGMP v2/v3 Snooping Application-based QoS management	
	DOS/DDOS auto prevention	
	Port configuration, status, statistics, monitoring, security	/
	DHCP Server/Client/ Relay	
	Modbus TCP	
	NTP server	
	SMTP Client	
	O-Ring	
	O-Chain	
Network Redundancy	MRP*Note	
	Fast Recovery	
	MSTP (RSTP/STP compatible)	

V1.8a Oct, 2019

RS-232 Serial Console Port	RS-232 in DB-9 connector with console cable. 115200bps, 8, N, 1		
LED indicators			
Power Indicator (PWR)	Green: Power indicator		
Ring Master Indicator (R.M.)	Green: Indicates that the system is operating in O-Ring Master mode		
O-Ring Indicator (Ring)	Green: Indicates that the system operating in O-Ring mode		
	Green Blinking: Indicates that the Ring is broken.		
Fault Indicator (Fault) 10/100/1000Base-T(X) RJ45 Port	Amber: Indicate unexpected event occurred		
Indicator	Dual color LED for Link/Act/Speed indicator ~ Green (1G Link/Act) / Amber (10/100M Link/Act)		
1G/10GBase-X SFP+ Port Indicator	Green for port Link/Act.		
PoE Indicator	Green : PoE enabled LED x 24		
Fault contact			
Relay	None	None	
Power			
Power input	100~240VAC with AC socket	100~240VAC with AC socket	
Power supply	1000 Watts	390 Watts	
Power consumption (Typ.)	75 Watts	49Watts	
(PoE output not included)			
Max PoE output	720 Watts (-20℃~50℃) 320 Watts (50℃~60℃)	300Watts (-20°C ~50°C) 240Watts (50°C ~60°C)	
		240Walts (50 C ~ 60 C)	
Overload current protection	Present		
Reverse Polarity Protection	Not Present		
Physical Characteristic			
Enclosure	19 inches rack mountable	19 inches rack mountable	
Dimension (W \times D \times H)	431 (W) x 342 (D) x 44 (H)mm (16.97 x	13.46 x 1.73 inch)	
Weight (g)	6,270 g	5,580 g	
Environmental			
Storage Temperature	-40 to 85°C (-40 to 185°F)		
Operating Temperature	-20 to 60°C (-4 to 140°F)		
Operating Humidity	5% to 95% Non-condensing		
Regulatory approvals			
EMC	CE EMC (EN 55024, EN 55032), FCC Part 15 B		
EMI	EN 55032, CISPR32, EN 61000-3-2, EN 61000-3-3, FCC Part 15 B class A		
EMS	EN 55024 (IEC/EN 61000-4-2 (ESD), IEC/EN 61000-4-3 (RS),IEC/EN 61000-4-4 (EFT), IEC/EN 61000-4-5 (Surge), IEC/EN 61000-4-6 (CS), IEC/EN 61000-4-8(PFMF), IEC/EN 61000-4-11 (DIP))		
Shock	IEC 60068-2-27		
Free Fall	IEC 60068-2-31		
Vibration	IEC 60068-2-6		
Safety	EN 60950-1		
MTBF	249,143 hrs	214,432 hrs	
Warranty	5 years		

*NOTE: This function is available by request only

Ordering Information

RGPS	RGPS-R9AABCCC-DD				
Code Definition	10/100/1000Base-T(X) P.S.E. Port Number	Additional Port Number	Additional Port Type	Power Supply Type	
Option	- 24: 24 ports	- 4: 4 ports	-GP+: 1G / 10GBase-X, SFP+ socket	-P: 1000 Watts power sup -LP: 390 Watts power sup	
	Model Name	Description			
	RGPS-R9244GP+-P_US			ernet switch with e-X, SFP+ socket, high watts pow	ver
	RGPS-R9244GP+-P_EU RGPS-R9244GP+-P_UK RGPS-R9244GP+-P_JP Available Model RGPS-R9244GP+-P_AU RGPS-R9244GP+-LP_US RGPS-R9244GP+-LP_EU	Industrial Layer-3 28-port managed Gigabit PoE Ethernet switch with 24x10/100/1000Base-T(X) P.S.E. and 4x1G/10GBase-X, SFP+ socket, high watts power supply included, EU power cord			
		Industrial Layer-3 28-port managed Gigabit PoE Ethernet switch with 24x10/100/1000Base-T(X) P.S.E. and 4x1G/10GBase-X, SFP+ socket, high watts power supply included, UK power cord			
Austable		Industrial Layer-3 28-port managed Gigabit PoE Ethernet switch with 24x10/100/1000Base-T(X) P.S.E. and 4x1G/10GBase-X, SFP+ socket, high watts power supply included, JP power cord			
		Industrial Layer-3 28-port managed Gigabit PoE Ethernet switch with 24x10/100/1000Base-T(X) P.S.E. and 4x1G/10GBase-X, SFP+ socket, high watts power supply included, AU power cord			
				ernet switch with e-X, SFP+ socket, low watts powe	er
		Industrial Layer-3 28-port managed Gigabit PoE Ethernet switch with 24x10/100/1000Base-T(X) P.S.E. and 4x1G/10GBase-X, SFP+ socket, low watts power supply included, EU power cord			
	RGPS-R9244GP+-LP_UK			ernet switch with e-X, SFP+ socket, low watts powe	er
	RGPS-R9244GP+-LP_JP			ernet switch with se-X, SFP+ socket, low watts powe	er

Design for Rugged Excellence

V1.8a Oct, 2019

	Industrial Layer-3 28-port managed Gigabit PoE Ethernet switch with
RGPS-R9244GP+-LP_AU	24x10/100/1000Base-T(X) P.S.E. and 4x1G/10GBase-X, SFP+ socket, low watts power
	supply included, AU power cord

Packing List

- RGPS-R9244GP+-P/-LP x 1
- Rack-mount Kit x 1
- ORing Tool CD x 1
- Power Cable x 1

•

- Quick Installation Guide x 1
- Console Cable x 1

Optional Accessories

- Open-Vision M500 : Powerful Network
 Management Windows Utility Suit, 500 IP devices
- DBU-01 : backup unit device

- SFP1G series : 1GMbps SFP optical transceiver
- SFP10G series : 10GMbps SFP optical transceiver