TES-W9124GT-M12X-BP2-24V-IP54







EN50155 16-port managed Ethernet switch with 12x10/100B as e-T(X), X-coded M12 connector and X-coded M12

Features

- Leading EN50155-compliant Ethernet switch for rolling stock application
- Support 0-Ring (recovery time < 10/30ms over 250 units of connection) and MSTP (RSTP/STP compatible) for Ethernet Redundancy
- 0-Chain allow multiple redundant network rings
- Supports standard IEC 62439-2 MRP*NOTE (Media Redundancy Protocol) function
- Supports isolated power protection
- Supports IEEE 1588v2 clock synchronization
- Supports IPV6 new internet protocol version
- Supports Modbus TCP protocol
- Supports IEEE 802.3az Energy-Efficient Ethernet technology
- Provided HTTPS/SSH protocol to enhance network security
- Supports IP-based bandwidth management
- Supports application-based QoS management
- Supports Device Binding security function
- Supports DOS/DDOS auto prevention
- IGMP v2/v3 (IGMP snooping support) for filtering multicast traffic
- Supports SNMP v1/v2c/v3 & RMON & 802.1Q VLAN Network Management
- Supports ACL, TACACS+ and 802.1x User Authentication for security
- Supports 9.6K Bytes Jumbo Frame
- Multiple notification for warning of unexpected event
- Web-based, Telnet, Console (CLI), and Windows utility (Open-Vision) configuration
- Supports LLDP Protocol
- Wall mounting enabled
- Supports IP-54 grade waterproof design























*NOTE: This function is available by request only

Introduction

ORing's TransporterTM series managed Ethernet switches are designed for industrial waterproof applications, such as rolling stock, vehicle, and railway applications. TES-W9124GT-M12X-BP2-24V-IP54 is managed Redundant Ring Ethernet switch with 12x10/100Base-T(X) and 4x10/100/1000Base-T(X) ports which is specifically designed for the toughest and fully compliant with EN50155 requirement. The switch support Ethernet Redundancy protocol, 0-Ring (recovery time < 10/30ms over 250 units of connection), 0-Chain, MRP*NOTE and MSTP/RSTP/STP (IEEE 802.1s/w/D) can protect your mission-critical applications from network interruptions or temporary malfunctions with its fast recovery technology. TES-W9124GT-M12X-BP2-24V-IP54 includes 2 sets of bypass ports that protect the network from failures and Network maintenance by ensuring network integrity during power loss. And support wide operating temperature from -40°C to 75°C. TES-W9124GT-M12X-BP2-24V-IP54 can also be managed centralized and convenient by Open-Vision, Except the Web-based interface, Telnet and console (CLI) configuration. Therefore, the switch is one of the most reliable choices for EN50155 waterproof highly-managed Ethernet application.

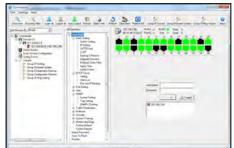
• **0-Ring:** 0-Ring is ORing's proprietary redundant ring technology, with recovery time of less 10/30 milliseconds and up to 250 nodes. The 0-Ring redundant ring technology can protect mission-critical application from network interruptions or temporary malfunction with its fast recover technology. **NOTE 1.** Fast Ethernet ports supports less 10 milliseconds recovery time.

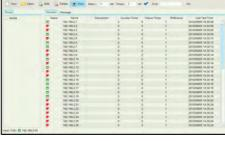
- **NOTE 2.** Gigabit Ethernet ports supports less 30 milliseconds recovery time.
- **O-Chain:** O-Chain is the revolutionary network redundancy technology that provides the add-on network redundancy topology for any backbone network, O-Chain allows multiple redundant network rings of different redundancy protocols to join and function together as a larger and more robust compound network topology. O-Chain providing ease-of-use while maximizing fault-recovery swiftness, flexibility, compatibility, and cost-effectiveness in one set of network redundancy topology.
- MRP:_Media Redundancy Protocol (MRP) *NOTE is a data network protocol standardized by the IEC 62439–2. It allows rings of Ethernet switches to overcome any single failure with recovery time much faster than achievable with Spanning Tree Protocol.
- **IP-based Bandwidth Management:** The switch provides advanced IP-based bandwidth management which can limit the maximum bandwidth for each IP device. User can configure IP camera and NVR with more bandwidth and limit other device bandwidth.
- **Application-Based QoS:** The switch also supports application-based QoS. Application-based QoS can set highest priority for data stream according to TCP/UDP port number.
- **Device Binding Function:** ORing special Device Binding function can only permit allowed IP address with MAC address to access the network. Hacker cannot access the IP surveillance network without permission. It can avoid hacker from stealing video privacy data and attacking IP camera, NVR and controllers.
- **Advanced DOS/DDOS Auto Prevention:** The switch also provided advanced DOS/DDOS auto prevention. If there is any IP flow become big in short time, the switch will lock the source IP address for certain time to prevent the attack. It's hardware-based prevention so it can prevent DOS/DDOS attack immediately and completely.
- **IEEE 1588v2 Technology:** The IEEE 1588v2 technology can fulfill precision time synchronization requirements for protection and control applications.
- **Modbus TCP:** This is a Modbus variant used for communications over TCP/IP networks.
- **IEEE 802.3az Energy-Efficient Ethernet:** This is a set of enhancements to the twisted-pair and backplane Ethernet family of networking standards that will allow for less power consumption during periods of low data activity. The intention was to reduce power consumption by 50% or more.

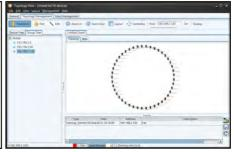
*NOTE: This function is available by request only

Open-Vision

ORing's switches are intelligent switches. Different from other traditional redundant switches, ORing provides a set of Windows Utility (Open-Vision) for user to manage and monitor all of industrial Ethernet switches on the industrial network.



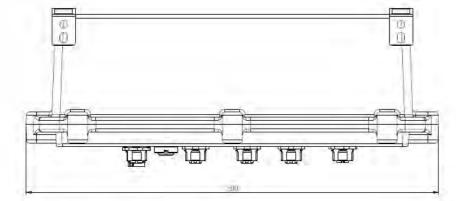




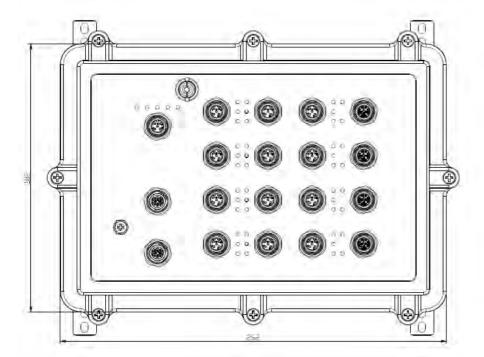
Commander Host Monitor Topology View

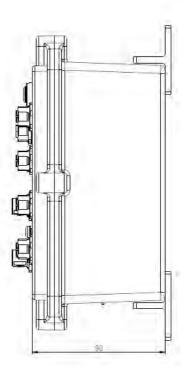


Dimensions



Unit =mm (Tolerance ±0.5mm)





Pin Definition

1 2	10/100Base-T(X) M12 port with D-Coding		10/100/1000Base-T(X) M12 port with X-Coding	
X-1-X)	Pin No.	Description	Pin No.	Description
	#1	Tx+	#1	BI_DA+
4 3	#2	Rx+	#2	BI_DA-
D-Coding M12	#3	Tx-	#3	BI_DB+
	#4	Rx-	#4	BI_DB-
4 5			#5	BI_DD+
3 6			#6	BI_DD-
2 7			#7	BI_DC-
1 8 X-Coding M12			#8	BI_DC+

Specifications

ORing Switch Model	TES-W9124GT-M12X-BP2-24V-IP54		
Physical Ports			
10/100Base-T(X) with Ports in M12 Auto MDI/MDIX	12 (4-pin female D-coding)		
10/100/1000Base-T(X) Ports in M12 Auto MDI/MDIX	4 (8-pin female X-coding with 2xbypass function included)		
Technology			
Ethernet Standards	IEEE 802.3 for 10Base-T IEEE 802.3u for 100Base-TX IEEE 802.3x for Flow control IEEE 802.3x for Flow control IEEE 802.3y for Flow control IEEE 802.3p for LACP (Link Aggregation Control Protocol) IEEE 802.1p for COS (Class of Service) IEEE 802.1Q for VLAN Tagging IEEE 802.1w for RSTP (Rapid Spanning Tree Protocol) IEEE 802.1s for MSTP (Multiple Spanning Tree Protocol) IEEE 802.1x for Authentication IEEE 802.1AB for LLDP (Link Layer Discovery Protocol)		
MAC Table	8k		
Packet Buffer Size	4Mbits		
Priority Queues Processing	8 Store-and-Forward		
Switch Properties	Switching latency: <7 µs Switching bandwidth: 10.4Gbps Throughput (packet per second): 7.738Mpps@64Bytes packet Max. Number of Available VLANs: 4095 IGMP multicast groups: 128 for each VLAN Port rate limiting: User Define		
Jumbo Frame	Up to 9.6K Bytes		
Security Features	Device Binding security feature Enable/disable ports, MAC based port security Port based network access control (802.1x) VLAN (802.10) to segregate and secure network traffic Radius centralized password management SNMPv3 encrypted authentication and access security Https / SSH enhance network security		
Software Features	STP/RSTP/MSTP (IEEE 802.1D/w/s) Redundant Ring (0-Ring) with recovery time less than 10/30ms over 250 units NOTE 1. Fast Ethernet ports supports less 10ms milliseconds recovery time NOTE 2. Gigabit Ethernet ports supports less 30ms milliseconds recovery time TOS/Diffserv supported Quality of Service (802.1p) for real-time traffic VLAN (802.1Q) with VLAN tagging and GVRP supported IGMP Snooping IP-based bandwidth management Application-based QoS management DOS/DDOS auto prevention Port configuration, status, statistics, monitoring, security DHCP Server/Client/Relay SMTP Client Modbus TCP		
Network Redundancy	O-Ring O-Chain MR ^{P NOTE} MSTP (RSTP/STP compatible)		
RS-232 Serial Console Port	RS-232 in M12 connector (female A-coding). Baud rate setting: 115200bps, 8, N, 1		
LED Indicators			
Power Indicator (Power)	Green: Power LED x 2		
Ring Master Indicator (R.M.)	Green: Indicates that the system is operating in O-Ring Master mode		
O-Ring Indicator (Ring)	Green: Indicates that the system operating in O-Ring mode Green Blinking: Indicates that the Ring is broken.		
Fault Indicator (Fault)	Red: Indicate unexpected event occurred		

10/100Base-T(X) M12 Port Indicator	Top Green LED for Link/Act indicator: Green for link-up, Off for link-down, Blinking for Act. Bottom dual color LED for Ethernet speed indicator: Amber for 100Mbps, Off for 10Mbps				
10/100/1000Base-T(X) M12 Port Indicator	Top Green LED for Link/Act indicator: Green for link-up, Off for link-down, Blinking for Act. Bottom dual color LED for Ethernet speed indicator: Green for 1000Mbps, Amber for 100Mbps, Off for 10Mbps				
Reset Function					
Reset Button	< 5 sec: System reboot, > 5 sec: Factory default				
Power					
Input Power	Dual 24VDC (power rating: 16.8~30VDC) on dual 4-pin male S-coding connector				
Power Consumption (Typ.)	20Watts				
Overload Current Protection	Present				
Reverse Polarity Protection	Present				
Physical Characteristic					
Enclosure	IP-54				
Dimension (W x D x H)	280 (W) x 90 (D) x 182 (H) mm 11.02 (W) x 3.54 (D) x 7.17 (H) inch				
Weight (g)	3215 g				
Environmental					
Storage Temperature	-40 to 85°C (-40 to 185°F)				
Operating Temperature	-40 to 75°C (-40 to 167°F)				
Operating Humidity	5% to 95% Non-condensing				
Regulatory Approvals					
EMC	CE EMC (EN 55035, EN 55032), FCC Part 15 B, EN 50155(EN 50121-1, EN 50121-3-2)				
EMI	EN 55032, CISPR32, EN 61000-3-2, EN 61000-3-3, FCC Part 15 B class A				
EMS	EN 55035 (IEC/EN 61000-4-2 (ESD), IEC/EN 61000-4-3 (RS), IEC/EN 61000-4-4 (EFT), IEC/EN 61000-4-5 (Surge), IEC/EN 61000-4-6 (CS), IEC/EN 61000-4-8 (PFMF), IEC/EN 61000-4-11 (DIP))				
Shock	IEC60068-2-27				
Free Fall	IEC60068-2-31				
Vibration	IEC60068-2-6				
Safety	EN 62368-1 (LVD)				
Other	EN 50155 (IEC 61373)				
MTBF	177,214 hrs.				
Warranty	5 years				

TES-W9AABCC-M12X-BP2-24V-IP54

			<u> </u>			
Code Definition	10/100Base-T(X) Port Number		Additional Port Number	Additional Port Type		
Option	- 12: 12 ports		- 4: 4 ports	-GT: 10/100/1000Base-T(X) ports		
Available	Model Name	Description				
Model	TES-W9124GT-M12X-BP2-24V- IP54	EN50155 16-port managed Ethernet switch with 12x10/100Base-T(X) and 4x10/100/1000Base-T(X), X-coded M12 connector and 2xbypass included, 24VDC power inputs, IP-54 grade				
 Packing List TES-W9124GT-M12X-BP2-24V-IP54 x 1 ORing Tool CD Card x 1 Quick Installation Guide x 1 		Optional Accessories Open-Vision M500: Powerful Network Management Windows Utility Suit, 500 IP devices M12 cable series				